

# Your Guide to a Healthy Heart



iehp.org



# TABLE OF CONTENTS

TOPIC 1
Knowledge Is Power:
Know Your Risk for Heart Disease1
TOPIC 2
React in Time to Heart Attack Signs9
TOPIC 3
Get Energized!
Say YES to Physical Activity17
TOPIC 4
<b>Control Your Blood Pressure</b> 25
TOPIC 5
Keep Your Cholesterol in Check
TOPIC 6
Embrace Your Health!
Aim for a Healthy Weight51
TOPIC 7
Protect Your Heart from Diabetes65
TOPIC 8
Take Control of Your Health:
Enjoy Living Tobacco Free77

# KNOWLEDGE IS POWER:

### Know Your Risk for Heart Disease





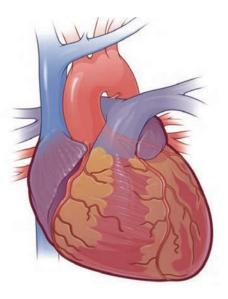
## **KNOWLEDGE IS POWER:**

### Know Your Risk for Heart Disease

Knowing whether you're at risk for heart disease can empower you to do something about it. This TOPIC will help you learn about risks for heart disease.

### The Amazing Heart

Your heart is one of your strongest muscles. In a single day, it beats about 100,000 times and pumps about 2,000 gallons of blood throughout your body. Blood carries the nutrients and oxygen your body needs to keep going. The heart is so important. You want to keep it healthy.



### What is Heart Disease?

The term "heart disease" includes a variety of heart problems. The most common is coronary heart disease, which is when a person has "clogged arteries." This kind of heart disease develops over many years, as the blood vessels going to the heart become narrow and clogged. It's what we talk about in this booklet.

"The doctor told me that I have high blood pressure and diabetes. Both put me at risk for heart disease. Now that I know, I'm taking steps to lower my risk."

#### DIANE



#### **Controlling Your Risks**

Risk factors are traits and habits that make you more likely to develop heart disease. Some risk factors you can do something about; others you can't change. The more risk factors you have, the greater your chances of developing heart disease.



#### Are You at Risk for Heart Disease?

Check all your risk factors below.

RISK FACTORS	YES	NOT SURE
Factors you can try to control	-	
Being overweight		
Not getting enough physical activity		
Having high cholesterol		
Having high blood pressure		
Having diabetes		
Smoking		
Factors you can't change		
Age (45 years or older for men, 55 years or older for women)		
Family history (Father or brother with heart disease before age 55, mother or sister with heart disease before age 65)		



The more risk factors you checked, the greater your chances of developing heart disease.

#### Lower Your Risk for Heart Disease

Here are things Diane and her family are doing to lower their risk for heart disease:



#### Lose weight

"We eat smaller portions. If we're still hungry, we have salad with a low-calorie dressing."



**Get 2½ hours of physical activity a week** "We walk together briskly after dinner every night."



**Eat less saturated fat and sodium** "I bake chicken instead of frying." "I use herbs instead of salt to season our food."



**Eat more fruits and vegetables** *"We enjoy them with meals, as a snack, or for dessert."* 



**Limit beverages and foods with sugar** "We cut back on sweets, such as doughnuts, cookies, and soda."



#### **Quit smoking** *"Our home and our car are smoke-free."*



#### Have regular checkups

"We track our weight, waist size, blood pressure, cholesterol, and blood sugar (for diabetes) using our Heart Health Cards" (on page 70).



You can lower your risk, too. By making some small but important changes, you and your family will have longer, healthier lives.

# NOTES


# NOTES


# REACT IN TIME TO HEART ATTACK SIGNS







## **REACT IN TIME TO HEART ATTACK SIGNS!**

#### **Know Your Risk for Heart Disease**

Despite our best efforts, heart disease can cause a heart attack. If you have symptoms of a heart attack, the sooner you get help, the better. Heart attacks can seriously damage the heart and can be deadly. That's why it's important to know the warning signs of a heart attack and what to do if you or someone near you has symptoms.

## Heart Attack Warning Signs

The most common heart attack warning sign for men and women is chest pain or discomfort. Sometimes the pain or discomfort is mild, and the warning signs come and go. The signs and symptoms of a heart attack can develop suddenly or develop slowly, even over weeks.

"My sister died of a heart attack. It's important for everyone to know the heart attack warning signs. My Doctor told me that it's best to call 9–1–1 immediately if I have any of the signs."

#### DARREN

If you feel any of the signs listed below call, 9–1–1 right away. Anyone with heart attack signs needs to get medical care at once. Even if you're not sure it's a heart attack, have it checked out.

**Every minute counts!** 

## Know the Heart Attack Warning Signs

Your **chest** may hurt or feel squeezed.



You may feel like you **can't breathe**.



You may feel discomfort in one or both **arms**, or your back or stomach.



You may feel **light- headed** or dizzy, or break out in a cold sweat.



You may feel discomfort in your **neck**, shoulders, or jaw.



You may feel sick to your stomach.



### **My Emergency Card**

	my Emergency Card		
	Name:		
2.43	Date of Birth:	Home Phone:	
	Local Clinic/Hospital:	li.	
	Emergency Contacts:	S:	
	Name	Relationship	Phone
			Other:
	0	Yes No	Diabetes:
	0	Ves No	High Cholesterol:
Other Information	0	Ves No	High Blood Pressure:
Current Medications:	0	Yes No	Previous Heart Attack:
any other information	0	Yes No	Heart Disease:
List current medications, known allergies, and	conditions?	f the following	Do you have any of the following conditions?

Cut along dotted lines. Fold card in half and paste with a glue stick (FOLD 1). Fold in half again to make your own personal wallet card (FOLD 2).



## My Heart Attack Survival Plan

Follow these steps to prepare for a possible heart attack:

- Learn the heart attack warning signs.
- Think about what to do in case of a heart attack.
- Talk with family and friends about the heart attack warning signs and the importance of calling 9–1–1 (or my local emergency number) right away.
- Talk to a health care provider about my risk of a heart attack and what to do if I experience any of the heart attack warning signs.
- **Fill out** the "My Emergency Card" (page 10) and share it with my family.



#### Aspirin: Talk to your Doctor

If you're thinking about taking aspirin to prevent a heart attack, talk to your health care provider first. The provider can determine if you should take it or another medicine and at what dose.

# NOTES


# NOTES


# **GET ENERGIZED!** Say YES to Physical Activity





## **GET ENERGIZED!**

## Say YES to Physical Activity

Being physically active on a regular basis is one of the best ways to keep your heart, lungs, and whole body healthy. It makes your heart stronger and lowers your risk for heart disease.

#### It also helps with your

- weight
- blood pressure
- blood sugar

- mood
- energy
- sleep

## How to Start

Any activity is better than none! But the "intensity," or how hard your body is working, makes a difference. Increase your intensity gradually. If you have a health problem, check with your health care provider before increasing your physical activity.

• Light-intensity activity, like cooking or cleaning the house, usually doesn't require much effort. Start light, if that's what you're comfortable doing or your provider recommends.

(continued...)

- Moderate-intensity activity, like taking a brisk walk, makes you breathe harder and your heartbeat faster. You can still talk but singing would be hard. Work up to at least 2½ hours of moderate-intensity activity a week.
- During vigorous-intensity activity, like playing a game of basketball or jogging, you can't say more than a few words without stopping for a breath. You need only 75 minutes of vigorous activity a week.

### Set Goals for Yourself

Be specific about what you'll do, how you'll do it, and when you'll start. If you're aiming for 2½ hours of moderate physical activity a week you can do 30 minutes, 5 times a week, for example. But find what works best for you. Having a busy day? Do 10-minute chunks of activity a few times that day.

"I don't wait until the end of the day to be active. I'm active throughout the day. I take the stairs instead of the elevator, and I walk at lunch. It adds up."

#### KAYLA

### Make Physical Activity a Habit

Check off the activities you plan to do or add your own.

- □ Brisk walking before or after work, or during lunch
- □ Dancing or doing jumping jacks in my living room
- Gardening
- □ Taking a dance class
- □ Riding a stationary bike
- Going for a bike ride
- □ Taking an exercise class online
- □ Taking an exercise class at a gym or recreation center
- □ Jumping rope before dinner
- □ Playing sports after work
- □ Using a treadmill before heading home

\_ \_\_\_\_\_ \_ \_\_\_\_


# Write down the number of minutes you're active each day.

Week#	SUN	MON	TUE	WED	THU	FRI	SAT	Total
Example	5	5	10	10	15	15	15	75
Week 1								
Week 2								
Week 3								
Week 4								
Week 5								
Week 6								
Week 7								
Week 8								

#### If You're Pregnant

Physical activity is good for your health, mood, and weight before, during, and after pregnancy. But talk to your health care provider about what physical activities are safe for you during this time.

"I'm 32 and I had a healthy baby 3 months ago. When I was pregnant, my doctor said to check with her before I get back to my running routine after having my baby. Meanwhile, I've been walking, which helps."



#### CRISTINA

#### **Strengthen Your Muscles and Bones**

At least twice a week, try to do activities that specifically strengthen your muscles and bones.

- Doing push-ups and sit-ups, lifting weights, heavy gardening, and yoga are some examples of muscle-strengthening activities.
- Running, walking, jumping rope, and lifting weights also strengthen your bones.

# NOTES


# NOTES


# CONTROL YOUR BLOOD PRESSURE





## **CONTROL YOUR BLOOD PRESSURE**

Did you know that controlling your blood pressure can lower your chances of a heart attack or stroke? This TOPIC will show you how to prevent or control high blood pressure.

"The Doctor said that I have a blood pressure of 145/92. The numbers were my only warning that I had high blood pressure. I didn't have any symptoms. Getting my blood pressure checked was easy and didn't hurt."



#### DARREN

#### What is Blood Pressure?

Blood pressure is the force of blood against the walls of your arteries. Blood pressure is needed to move the blood through your body so that blood can get to all parts of the body's organs.

#### Why is High Blood Pressure Dangerous?

High blood pressure is also called "hypertension." It makes your heart have to work harder than it should to get blood to all parts of your body. High blood pressure is known as the "silent killer," because it has no symptoms.

If not treated, high blood pressure raises your chances of

- stroke
- heart attack

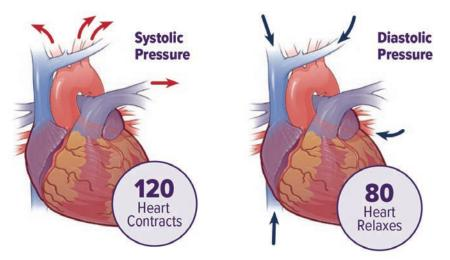
• death

eye problems

kidney problems

#### **Blood Pressure Numbers**

A blood pressure reading has two numbers, such as "120 over 80." The first or top number is your systolic (sis-TOL-ik) pressure. That's your pressure during a heartbeat. The other number, called diastolic (di-a-STOL-ik), is the pressure between beats, when your heart is resting.





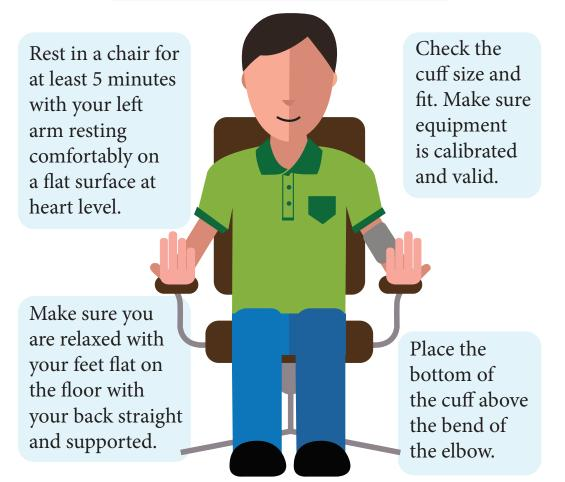
#### **Know Your Blood Pressure Numbers**

- For most adults, a healthy blood pressure is usually below 120/80 mmHg.
- If your numbers are often higher than that, you may have high blood pressure.
- Talk to your health care provider about what your numbers are and write them down.
- If your health care provider says that you have high blood pressure, ask how you can lower it or keep it in control.
- Have your blood pressure checked at least once each year, or more often if you have high blood pressure. It's quick, easy, and painless.
- Keep track of your numbers using the "My Heart Health Card" on page 72.

(continued...)

#### How to take Blood Pressure at Home

Don't smoke, exercise, drink caffeinated beverages, or alcohol 30 minutes before taking your blood pressure.



Take at least two readings (1 min. apart) in the morning before taking medications and in the evening before dinner. Record your readings.

#### Take Five Steps to Prevent or Lower and Control High Blood Pressure

This plan can help you prevent high blood pressure. If you already have high blood pressure, it can help you lower and control it. Choose two or three of the steps that you will take. Add more over time.

#### **My Blood Pressure Log**

✓ Measure your next ten (10) o	eadings twice a day	ce a day for the
DATE	AM	PM
Example: 10/20/21	135/80	

#### Step 1. Cut Down on Sodium

Check Nutrition Facts labels, so you can choose foods that that are low-sodium, reduced-sodium, or have no added salt.

- Choose foods with a lower Percent Daily Value for sodium.
  - A Percent Daily Value of 5 or less is low.
  - A Percent Daily Value of 20 or more is high.
- Limit your sodium intake to 2,300 milligrams (mg) or less per day. If you have high blood pressure, you may need to limit sodium even more. Talk to your health care provider about what amount of sodium is right for you or your family.

Read the Nutrition Facts label to choose foods lower in sodium. Compare the Nutrition Facts labels for regular soup and reduced- sodium soup:

#### Which would you choose?

**Reduced-Sodium Soup** 

Amount Per Serving Calories	120
	% Daily Value*
Total Fat 1g	1%
Saturated Fat 0g	0%
Trans Fat 0g	
Chelesterol Omg	0%
Sodium 430mg	19%

#### **Regular Soup**

% Daily Value*
9%
15%
0%
31%

The regular soup has much more sodium than the reduced- sodium soup.

#### Step 2. Eat Heart-Healthy Foods

Each day cut back a little on the amount of sodium in your foods.

- Buy fruits and vegetables for snacks instead of salty chips and crackers.
- Buy fresh, frozen, or no-salt-added canned vegetables.
- Choose fewer processed and canned foods like hot dogs, sausage, bacon, bologna, ham, corned beef hash, and scrapple.
- Season foods with herbs and spices instead of salt.
- Rinse canned vegetables to reduce the amount of sodium.
- Use reduced-sodium bouillon cubes, soy sauce, and ketchup.
- Take the salt shaker off the table.



#### Step 3. Limit Alcohol

Drinking alcohol can increase your risk of having high blood pressure, an irregular heart rhythm or rate, and stroke.

- Men who drink should have no more than two drinks a day.
- Women who drink should have no more than one drink a day.
- Women who are pregnant or breastfeeding shouldn't drink any alcohol.

"To make food taste good without salt, use cilantro, cumin, fresh garlic, parsley, onion, green pepper, oregano, and a dash of hot pepper. Everyone in my family now likes the taste of foods with less salt."

### DIANE



#### Step 4. Watch Your Weight

Take steps to reach or maintain a healthy weight.

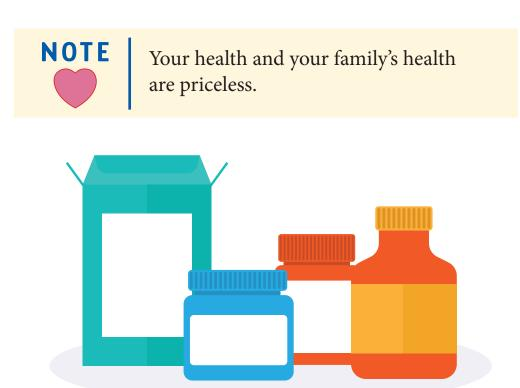
- Eat smaller portions.
- Don't go back for a second serving.
- All adults should aim for at least 150 minutes (2½ hours) of moderate physical activity (like brisk walking) a week. Increase your activity gradually.

#### Step 5. Take Your Medicines

If you have high blood pressure, take your medicine the way your health care provider tells you.

- Don't share medicine with friends or family.
- If you can't afford your medicine, let your provider know. There may be programs to help you buy your medicine.
- Use notes and other reminders to take your medicine. Ask your family to help you with reminder phone calls or texts.

When you go to a health care provider, take all of your medicine bottles with you.





#### Ask Your Health Care Provider These Questions

When your provider gives you medicine for high blood pressure, ask: Name of medicine

How much to take

When to take it

What to eat or drink with it

If your other medicine can be taken safely at the same time

If problems occur, call this number immediately

#### My Plan to Control My Blood Pressure

Check two or three things you'll do. Add more over time.

#### Add Spice–Not Salt–to Your Life

- □ Season foods with herbs and spices like garlic, black pepper, oregano, and onion instead of salt.
- □ Eat more fruits and vegetables instead of salty snacks.

#### Aim for a Healthy Weight

- □ Reach a healthy weight.
- Eat smaller portions—don't go back for a second serving.
- Get at least 30 minutes of moderate physical activity 5 days a week.
- □ Limit alcohol.

#### If You Have High Blood Pressure

- □ Check your blood pressure often.
- □ Take your medicine the way your health care provider tells you to.

# NOTES

# NOTES


# KEEP YOUR CHOLESTEROL IN CHECK






# **KEEP YOUR CHOLESTEROL IN CHECK**

This TOPIC will help you learn how to have healthy cholesterol levels. Unhealthy levels of cholesterol make a heart attack or stroke more likely.

"I have learned that eating foods lower in saturated fat and increasing my physical activity can help me keep my cholesterol level and weight in the healthy range, and prevent heart disease."

JAMES



#### What is Cholesterol?

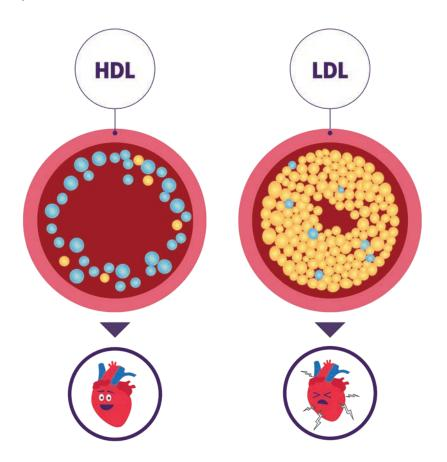
Cholesterol is a waxy, fat-like substance in your body. Your body makes all the cholesterol it needs. Cholesterol is carried through your blood in two different "packages." One of these packages is a low-density lipoprotein (LDL), also called bad cholesterol. The other is a high-density lipoprotein (HDL), called good cholesterol.

#### Why is HDL Good and LDL Bad?

HDL normally helps your body get rid of cholesterol, so it doesn't build up inside your arteries.

But LDL puts cholesterol inside your arteries. Over time, cholesterol and other substances clog your arteries. That can cause chest pain or even a heart attack.

You can control your cholesterol levels. Start by finding out what your cholesterol levels are.



#### Have Your Cholesterol Checked

Ask your health care provider about getting a blood test called a lipid profile. It tells you your levels of total cholesterol, LDL cholesterol, and HDL cholesterol.

Your goal for your LDL and total cholesterol levels depends on your other health conditions, such as if you have high blood pressure, but also on your age and gender. Your health care provider can tell you what your LDL level should be.

#### Reaching Healthy Cholesterol Levels

You can make changes in what you eat and in your activities. This will help you keep your cholesterol at healthy levels.



For people who don't have other risk factors, a healthy total cholesterol is less than 200 mg/dL.



#### Take Four Steps to Keep Cholesterol in Check

### Step 1. Cut Back on Foods High in Saturated Fat

Start making a few healthy changes at a time.



#### Be Heart Smart: Watch for Saturated Fat

There are two main types of fat—saturated and unsaturated. Most foods have some of both. Saturated fat clogs your arteries, just like putting grease down your sink clogs the pipes! Saturated fat is mainly in foods that come from animals. Those foods are highfat meat, cheese, milk, and butter, among others. Stay away from saturated fats. Know where they hide. Read the Nutrition Facts label.

# Here are foods that have little or no saturated fat:

Fat-free and low-fat milk, cheese, and yogurt

- Fruits, vegetables, and whole grains
- Fish\*
- Turkey and chicken without skin
- Lean cuts of meat
- Beans and lentils



# Cut back on these foods:

- Whole milk, cheese, and ice cream
- Butter and stick margarine
- Fatty meat like bacon, regular ground beef, and pork chops
- Beef or pork sausages, hot dogs, and bologna
- Liver, chitterlings, and other organ meats
- Lard, fatback, bacon grease, and coconut oil
- Foods fried in grease or lard, like chicken or fish

\*Pregnant or nursing individuals: Talk to your health care provider to find out the types of fish you can eat that are lower in mercury. Mercury may be harmful for your baby.

#### Step 2. Cut Down on Sodium

Choose foods lower in saturated fat.

Compare the Nutrition Facts labels for an English muffin and a doughnut:

#### Which would you choose?

**English muffin** 



Doughnut



The doughnut is higher in saturated fat.

#### Step 3. Be Physically Active

Aim for at least 30 minutes a day.

#### Step 4. Aim for a Healthy Weight

Lose weight if you're overweight.

#### What Are Triglycerides?

Triglycerides are another type of fat in your blood. High triglyceride level can raise your risk for heart disease. Your lipid profile blood test will measure your triglyceride level.

#### These steps can help you control your triglyceride level:

- Maintain a healthy weight.
- Get regular physical activity.
- Eat a heart-healthy diet that's low in saturated fat.
- Limit sugar and foods that are highly processed.
- Don't smoke. If you do smoke, quit.
- Limit your alcohol.

"The Doctor told me my triglyceride level is very high. So I cut back on sweets, soda, and alcohol. I'm also going for more walks, and my levels are coming down."







A triglyceride level above 150 md/dL is high. Normal is less than 75 mg/dL.

#### What is Metabolic Syndrome?

Having metabolic syndrome increases your risk for heart disease and stroke. It also increases your risk for diabetes.

"My Doctor told me that I have metabolic syndrome. Five risk factors make up this syndrome and can cause trouble for your heart. You need only three of the five risk factors to have metabolic syndrome. I am working to beat it."



### DARREN

#### Check which you have:

- □ A large waistline
  - Greater than 35 inches for women
  - Greater than 40 inches for men
- □ A triglyceride level of 150 mg/dL or more
- □ Low HDL (good) cholesterol level
  - Less than 50 mg/dL for women
  - Less than 40 mg/dL for men
- □ Blood pressure of 130/85 mmHg or more
- □ High fasting blood sugar of 100 mg/dL or more



If you have three or more of these risk factors, talk to your health care provider about metabolic syndrome.

#### My Family Plan to Lower Cholesterol Levels

Check the steps you plan to take to lower your cholesterol and keep it low. Start with a few changes and add more over time.

- Get my cholesterol level checked.
- □ Talk to a health care provider about what my cholesterol numbers mean.
- □ Read Nutrition Facts labels to choose healthier foods.
- □ Bake, broil, braise, roast, or grill food instead of frying.
- □ Eat more fruits, vegetables, and whole grains.
- □ Aim for a healthy weight.
- Do at least 30 minutes of physical activity 5 times a week.
- □ Choose water, unsweetened tea, sparkling water, or regular water instead of soda or sweet tea.

# NOTES


# NOTES


# **EMBRACE YOUR HEALTH!** Aim for a Healthy Weight





# **EMBRACE YOUR HEALTH!**

## Aim for a Healthy Weight

Did you know that losing even a small amount of weight can lessen weight-related health problems? This TOPIC will discuss healthy ways to lose weight or maintain a healthy weight.

"My whole family has gradually gained weight. We eat a lot of high-fat foods and aren't very physically active. The Doctor told me that being overweight affects my health and my heart. We are going to make small changes that will help us lose the extra pounds."

CRISTINA



# Cristina says she and her family gained weight because:

- "Our family tends to eat on the run and we don't always have time or energy to make healthy meals."
- "Our family time is often spent sitting, watching a show, or helping the kids with homework."
- "I don't take enough breaks during the day to move around or even go for a walk."
- "I shop on a budget, and sometimes the healthier foods just seem too expensive."



Does Cristina's family sound like yours? If so, it's time to make some healthy changes.

#### Do You Know if You Need to Lose Weight?

Your body mass index (BMI) and waist measurement can show you if you're at a healthy weight. In the BMI chart on the next page, find where your height and weight intersect. That column header will indicate if you're at a healthy weight, overweight, obese, or extremely obese.

#### BMi Mass index (BMi) Chart

	HEALTHY WEIGHT	OVERWEIGHT	OBESE	EXTREME OBESITY
BMI	19-24	25-29	30-39	40-54
Height		Body Weigh	nt (pounds)	
4' 10"	91-155	119-138	143-186	191-258
4' 11"	94-119	124-143	148-198	198-267
5' 0"	97-123	128-148	153-199	204-276
5' 1"	100-127	132-153	158-206	211-285
5' 2"	104-131	136-158	164-213	218-295
5' 3"	107-135	141-163	169-220	225-304
5' 4"	110-140	145-169	174-227	232-314
5' 5"	114-144	150-174	180-234	240-324
5' 6"	118-148	155-179	186-241	247-334
5' 7"	121-153	159-185	191-249	255-344
5' 8"	125-158	164-190	197-256	262-354
5' 9"	128-162	169-196	203-263	270-365
5' 10"	132-167	174-202	209-271	278-376
5' 11"	136-172	179-208	215-279	286-386
6' 0"	140-177	184-213	221-287	294-397
6' 1"	144-182	189-219	227-295	302-408
6' 2"	148-186	194-225	233-303	311-420
6' 3"	152-192	200-232	240-311	319-431
6' 4"	156-197	205-238	246-320	328-443

#### **Guide to a Healthy Weight**

You can find out if you're at a healthy weight or not by looking at your height and weight on the BMI chart. You have a healthy weight if your BMI is 19-24.



- You're underweight if your BMI is less than 19.
- You're overweight if your BMI is 25-29.
- You're obese if your BMI is 30-39.
- You're extremely obese if your BMI is 40 or higher.

#### My weight is:

- □ **Underweight**: I will ask my doctor if I need to do anything.
- **Healthy**: I will try not to gain weight.
- **Overweight**: I will take steps to lose weight.
- □ Obese or extremely obese: I will ask my doctor or a registered dietitian for help to lose weight.

#### **Measure Your Waist**

Measure your waist by placing a measuring tape snugly around your waist, just above your hipbone. Exhale, then read the tape measure.

#### Write down your waist measurement:

Your measurement is high if:



TOPIC 6

- Women—it's greater than 35 inches
- Men—it's greater than 40 inches

#### My waist measurement is:

□ Healthy □ High

A high waist measurement increases your risk for heart disease. If your waist measurement is high, take steps to lose weight.

#### **Committing to Healthy Weight Loss**

Losing just 10 pounds can help you lower your risk for heart disease, if you're overweight. Lose weight slowly, about 1 to 2 pounds a week. Start by making a commitment to yourself. Write and sign a contract that says:

- The amount of weight you want to lose.
- The date you'd like to lose weight by.
- The changes you'll make.
- Your plan for getting regular physical activity.

#### Follow These Steps to Eat Healthier

#### Step 1. Choose and Prepare Foods in a Heart-Healthy Way

- Choose fat-free milk or low-fat (1%) milk and cheese.
- Eat fruits and vegetables without butter or sauce.
- Use fat-free or low-fat salad dressing or mayonnaise.
- Drink water, sparkling water, or unsweetened tea.
- If you drink fruit juice, make sure it's a small portion of 100 percent fruit juice. Juice is high in calories and sugar.
- Try to eat fruit more often than you drink juice. Fruit has more fiber.
- Eat lean cuts of meat and fish.\*
- Eat low-fat or light ice cream and yogurt.
- Bake, broil, roast, or grill foods instead of frying.
- Cook without meat fat or lard.



\*Pregnant or nursing individuals: Talk to your health care provider to find out the types of fish you can eat that are lower in mercury. Mercury may be harmful for your baby.

#### **Step 2. Read the Nutrition Facts Labels**

Choose foods lower in calories and sugar.

Compare the Nutrition Facts labels for sweetened tea and unsweetened tea:

#### Which would you choose?

**Sweetened Tea** 

<b>Nutrition Fac</b>	cts
1 servings per container	
1 can (12 Serving size	2 fl. oz) (372g)
Amount Per Serving Calories	120
%0	Daily Value
Total Fat 0g	0%
Saturated Fat 0g	0%
Trans Fat 0g	
Cholesterol 0mg	0%
Sodium 10mg	0%
Total Carbohydrate 30g	11%
Dietary Fiber 0g	0%
Total Sugars 28g	
Includes 28g Added Sugars	56%
Protein 0g	0%
Vitamin D 0mcg	0%
Calcium 0mg	0%
Iron Omg	0%
Potassium 126mg	2%

**Unsweetened** Tea

Nutrition Fa	CLS
1 servings per container	
1 can (12 fl. oz) Serving size (360g)	
Amount Per Serving Calories	0
%	Daily Value
Total Fat 0g	0%
Saturated Fat 0g	0%
Trans Fat 0g	
Cholesterol 0mg	0%
Sodium 10mg	0%
Total Carbohydrate 1g	0%
Dietary Fiber 0g	0%
Total Sugars 0g	
Includes 0g Added Sugars	0%
Protein 0g	0%
Vitamin D 0mcg	0%
Calcium 0mg	0%
Iron Omg	0%
Potassium 133mg	2%

Sweetened tea has 120 calories and 28g of sugar. The unsweetened tea has no calories and no sugar.

#### **Step 3. Limit Your Portion Size**

- Have more salad or other vegetables if you're still hungry.
- To control your hunger, eat smaller meals or healthy snacks during the day instead of one big meal.
- When eating out:
  - Watch your portion sizes. Many restaurant portions are very large.
  - Share a main dish.
  - Order two small orders, such as a half sandwich and salad, instead of a large entree.
  - Divide your main dish in half as soon as you get it.
    Ask the waiter to wrap the other half "to go."

#### Step 4. Say "Yes" to Physical Activity

Physical activity helps you improve your heart health, reduce stress, and feel better. Make it your answer to feeling tired, bored, and out of shape.

"I have a big family, and we get together often. Now, I bring healthier food to the gatherings. I encourage everyone to think of fun things to do to be active when we get together. I want my family to follow a healthy path."

KAYLA

# Stay Healthy at Family Gatherings

- **Don't go to family gatherings hungry.** Eat a heart-healthy snack before you leave home.
- **Bring a heart-healthy dish to share.** Prepare or pick up a tasty dish with lots of vegetables.
- **Cut down on calories and high-fat foods.** Eat more vegetables and fruits instead of fried foods.
- Watch your portions. Go for small portions and eat slowly.
- Take the focus off food. Dance, jump rope, or play a sport, such as basketball or football. Plan activities for the kids like hide-and-seek or tag, or get everyone out on their bikes or scooters.



#### Check Three Things You Will Do to Help You Lose Weight

- Get up 15 minutes earlier to eat breakfast at home. Include fruit, whole-grains, and a fat-free or low-fat protein.
- Prepare a heart-healthy lunch the night before. Include fruits, vegetables, and small portions of leftovers.
- □ Take a piece of fruit for a snack at work.
- Eat smaller portions at dinner. Eat vegetables every night or have a healthy salad with low-calorie dressing.
- Drink water or unsweetened tea instead of soda or other drinks high in calories and sugar.
- Especially if you don't have a physically demanding job, move more at work, at home, and in your spare time. Walk with your family or a friend.

# Find Help

- Ask for help from a health care provider and dietitian if you need to lose weight.
- Find out if your community has heart-health classes taught by community health workers. If so, join the classes.



#### Pass on the Gift

When you maintain a healthy weight, you're setting an example of heart-healthy living for your children and the youth in your community. Pass on the gift of healthy living and long life to future generations.

# NOTES

# NOTES


# PROTECT YOUR HEART FROM DIABETES





# **PROTECT YOUR HEART FROM DIABETES**

Preventing or controlling diabetes can lower your risk of heart disease and other health problems. Did you know that by making lifestyle changes you can do a lot to protect yourself from diabetes? This TOPIC will teach you about diabetes and how to lower your risk.

Diabetes runs in my family. My brother and I have type 2 diabetes. I need to know more about it.



#### JAMES

#### What is Diabetes?

Diabetes is when the body doesn't make enough insulin or can't use it well. This causes high levels of sugar, also called glucose, to build up in your blood. Diabetes is a serious disease.

#### **Types of Diabetes**

There are three main types of diabetes: type 1, type 2, and gestational diabetes. Type 1 diabetes happens when the body stops making insulin. Type 2 diabetes occurs when some insulin is made, but the body can't use it well. Type 2 diabetes is much more common. Gestational diabetes occurs only when women are pregnant.

Prediabetes is when blood sugar levels are higher than normal, but not high enough to be diabetes. People with prediabetes are likely to develop diabetes but can take steps to help prevent it.

#### Why is Diabetes Dangerous?

Diabetes is a major risk factor for heart attack and stroke. It can also cause blindness, amputation, nerve damage, and kidney problems. Over time, high blood sugar damages the body.

### Do You Have Symptoms of Diabetes?

If you have any of the following symptoms, tell a health care provider right away. They may want to test your blood sugar:

- Having to pee a lot, often at night
- Feeling very thirsty
- Losing weight without trying
- Feeling very hungry
- Having blurry vision
- Feeling numbness or tingling in your hands or feet
- Having dry skin
- Feeling very tired
- Having sores that heal slowly
- Having more infections than usual

#### Are You at Risk for Diabetes?

Some people with type 2 diabetes may have no symptoms. That's why it's important to know your risk factors and get your blood sugar tested.

#### You're more likely to get type 2 diabetes if you:

- Are overweight, especially if you have extra weight around your waist.
- Have a parent or sibling with diabetes.
- Are African American, Hispanic/Latino American, Alaska Native, American Indian, Asian American, Native Hawaiian, or Pacific Islander.
- Had diabetes while pregnant, which is called gestational diabetes.
- Gave birth to a baby weighing 9 pounds or more.
- Have high blood pressure.
- Aren't regularly physically active.
- Have depression.
- Have polycystic ovary syndrome, also called PCOS.
- Have acanthosis nigricans, which is a condition that causes dark, thick, velvety skin around your neck or armpits.

"The Doctor told my daughter, Sarah, that she has prediabetes. Her fasting blood sugar was 120 mg/ dL, and she was also overweight. We worked together to change our habits. I didn't want her to develop diabetes like me."

# DIANE

#### Have Your Blood Sugar Checked

Your health care provider can test your fasting blood sugar.

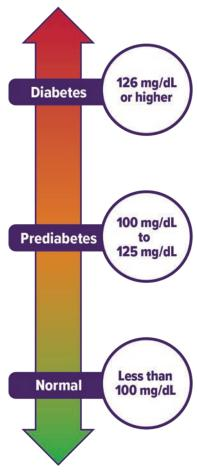
- Sarah's fasting sugar level is 120 mg/dL.
   She has prediabetes.
- Diane's fasting sugar level is 130 mg/dL.
   She has diabetes.

Prediabetes means you're on the way to developing diabetes. Act now-lose weight if needed and be more active.

#### Plan Healthy Meals and Snacks

To prevent or control diabetes, you need to limit the amount of sugar and carbohydrates you eat. Eating too much sugar can cause high blood sugar levels and weight gain.

Carbohydrates are in foods such as baked goods, rice, cereal, potatoes, pasta, and sweet beverages. Carbohydrates turn into sugar in your body, so they affect your blood sugar level more than other foods do.



Foods you wouldn't expect, especially foods served at restaurants, can have a lot of sugar. For example, a serving of "fruit and maple oatmeal" at a fast-food restaurant has almost as much sugar as a can of soda. So does 4 tablespoons of barbeque sauce.

You don't have to give up a favorite food to eat healthy meals and snacks. When a food you like is high in carbohydrates, sweeteners, sodium, or fat, have smaller portions. Also, balance it with healthier foods at other times of the day.

#### Sarah's Plan to Stop Her Prediabetes

To make sure her prediabetes doesn't become diabetes, Sarah is eating healthier foods and losing weight. She spends about 2 hours and 30 minutes a week being active, either walking or taking a dance class. Her doctor told her that moving more will help improve how her body uses insulin.

#### The ABCs of Diabetes Control

If you have diabetes, here are some ways to control it:

- A is for the A1C test. This test measures how your blood sugar has been for the last 3 months. It lets you know if your level has been under control. Get this test done at least twice a year.
- **B is for blood pressure.** The higher your blood pressure, the harder your heart has to work. Get your blood pressure checked regularly.
- **C is for cholesterol.** "Bad" cholesterol, or LDL, builds up and clogs your arteries. Get your LDL cholesterol tested at least once a year.
- S is for stop smoking. Not smoking is especially important for people with diabetes. Smoking and diabetes narrow your blood vessels, which stresses your heart. There's no "safe" level of smoking.

# If you have diabetes, be sure to ask your health care provider:

- What are my A1C, blood pressure, and cholesterol numbers?
- If the numbers are not normal, what should I do to lower my numbers?
- How can I find a local diabetes program for education and support

"I am taking steps now to control my diabetes. I check my glucose levels daily. I also walk every day for 40 minutes, and I eat smaller portions. I have lost 8 pounds."



# DIANE

# Diane's Plan to Take Care of Her Health

- Checks her blood sugar level as often as her health care provider recommended.
- Takes the medicines her health care provider prescribed, even when she feels fine.
- Washes and checks her feet every day for cuts, bruises, red areas, or swelling. An infection in her feet could become very serious.
- Sees her eye doctor at least once a year.



It's important to work with a health care provider, certified diabetes educator, or registered dietitian to help you control your diabetes. Learn how to take care of your ABCs and empower yourself.

#### Take Action: Check the Steps You'll Take to Prevent or Control Diabetes

Find out if I have diabetes.

- Get my blood sugar level checked.
- Get my blood pressure checked.
- □ If I have diabetes, get my A1C checked as often as my health care provider recommends.
- □ Lose weight if I am overweight. Losing 10 pounds will help my heart.
- □ Be physically active for 2 ½ hours a week.
- □ Eat foods lower in carbohydrates and calories.
- □ Take the "My Heart Health Card" to my next medical appointment. Be sure to have it filled out.



# TAKE CONTROL OF YOUR HEALTH:

Enjoy Living Tobacco Free







#### **Enjoy Living Tobacco Free**

If you smoke, quitting will be one of the most important steps you take to improve your health. This TOPIC has suggestions on how to quit smoking.

#### How Does Smoking Affect Your Health?

Smoking causes many health problems, such as:

• Heart disease

• Cancer

• Stroke

• Lung disease

#### How Does Smoking Affect the Health of Your Loved Ones?

Babies who live with smokers are more likely to get:

• Colds

• Pneumonia

• Asthma

• Ear infections

• Bronchitis

Family members exposed to cigarette smoke may develop:

- Heart and lung problems
- Cancer

• Stroke

Smoking during pregnancy increases the chances that your baby will be born early ("preterm").

"I knew that smoking was bad for my health, but I didn't want to quit. My father smoked cigarettes every day. When he died of a heart attack, I decided that I needed to stop. His death motivated me to quit smoking."

#### DARREN

## Why Quit Smoking?

#### Improve Your Family's Well-Being

- Enjoy a longer and healthier life with your family and friends.
- Breathe easier.
- Have more energy.
- Save the money now used to buy cigarettes.
- Set a good example for your children and friends.

#### Look And Smell Better

- Get rid of bad breath.
- Have fresh-smelling clothes and hair.
- Lose yellow stain on teeth and fingers.
- Prevent wrinkles.

#### What Should You Expect When You Quit?

Nicotine is a powerful drug that causes addiction. Your body gets used to the nicotine in cigarettes. When you stop smoking, your body has to get used to not having nicotine. That can be uncomfortable. Tell your health care provider that you're trying to quit smoking. There are medicines that can help you feel better.

#### How Does it Feel at First?

Some people may feel cranky, sad, or restless. You may have trouble sleeping. The good news is:

- For most people, the worst symptoms last only a few days to a few weeks.
- Quitting smoking isn't easy but many people are able to quit for good.
- If you smoke again, quit again. It may take many attempts to quit for good.

"I chose my father's birthday as my quit date. I got help from my family and my friends. A Doctor and a health educator also helped me. They gave me great ideas for managing the cravings."

# CRISTINA

### Quit Smoking with These Helpful Tips Get Ready

- Pick a day to quit smoking.
- Write down the reasons for quitting and your triggers. Put the list where you'll see it every day.
- Throw away all cigarettes, lighters, and ashtrays. Don't buy any more cigarettes.
- Tell your family, friends, and coworkers the day you're quitting.
- Make a list of the persons who will support you.

#### Make a Plan to Stay Off Cigarettes

- Don't go to places that make you want to smoke.
- At parties, don't be around friends who smoke.
- When someone offers you a cigarette, say, "No, thank you. I don't smoke."

#### Ask for Help

- Buy nicotine gum or skin patches, or ask a health care provider for a prescription for medicine that will help you quit.
- Find a local program to help you quit smoking or go online to *smokefree.gov* for help.

## Avoid the Urge To Smoke

#### **Keep Your Hands Busy**

- Go somewhere that doesn't allow smoking, such as a coffee shop.
- Keep your hands busy. Play a game on your phone, eat a healthy snack, or squeeze a stress ball. Start a project around the house, do arts and crafts, or garden.
- Keep moving. Go for a walk or do some housecleaning.

"In the beginning, I was stressed and craved a cigarette. Instead of lighting up, I called the 'Quit Smoking' help line. They suggested I chew sugarless gum and listen to music to help decrease the urge. It worked."

#### DARREN

# sed and lighting g' help ugarless elp

#### Put Something in Your Mouth That isn't a Cigarette

- Drink water.
- Chew sugarless gum.
- Eat vegetable sticks or apple slices.
- Chew on a short straw or a toothpick.

#### Manage Stress, Anger, Nerves, and Exhaustion

- Take a slow, deep breath; count to five; and release it. Repeat 10 times.
- Talk with a friend.
- Take a walk.
- Listen to music.

#### Start the Day Healthy

- Brush your teeth and use mouthwash, instead of smoking.
- If you've always had a cigarette with your coffee, switch to tea for a while or drink water.

#### Help Your Children Stay Tobacco-Free

- Talk to your children about the harm smoking does to their health.
- Help your children make a sign that says, "We are happy to be a smoke-free family."

#### Protect Your Family and Friends From Secondhand Smoke

Put a "Thank You for Not Smoking" sticker or sign in your house and car

"When friends come to our house and light up, I say politely that our house is smoke-free, and they need to smoke outside."



### My Plan to Quit Smoking

Write down the reasons you want to quit smoking. Here are some examples:

- To improve my health
- To protect my family
- To have more energy
- To save money

#### **Reasons to Quit Smoking**



#### **Steps I Plan to Take to Quit Smoking**

For example, you might:

#### Set a quit date.

My quit date is:

Ask family and friends to help you. Write down names below:

Find a local program to help you quit smoking.

Make a list of things to do when you get the urge to smoke.

### **My Heart Health Card**

Use this card to record the results of your tests. Take action to keep your heart healthy.

The heart icon () represents the numbers for a person who doesn't have any risk factors for heart disease.

Talk with your health care provider about what your numbers should be.

#### Name:

Tests to measure general health		
<b>X</b> 47 • <b>1</b> .	Date	
Weight	Result	
BMi	Date	
💜 18.5 to 24.9	Result	
Waist Measurement	Date	
<ul><li>Men: 40 inches or less</li><li>Women: 35 inches or less</li></ul>	Result	
Blood Pressure ♥ Less than 120/80 mmHg but ask your health care provider	Date	
	Result	

Tests to measu	re fats in blood	
Total Cholesterol	Date	
💙 Less than 200 mg/dL	Result	
LDL ♥ Less than 100 mg/dL	Date	
	Result	
HDL. ♥ Men: 40 mg/dL or higher. ♥ Women: 50 mg/dL or higher	Date	
	Result	
Triglycerides ♥ Less than 150 mg/dL	Date	
	Result	
Tests to check sugar	in blood for diabetes	;
Blood Glucose (Blood Sugar). ♥ Fasting—less than 100 mg/dL	Date	
	Result	
A1C	Date	
<b>6.5%</b> or less.	Result	
_Otl	ner	
Test name	Date	
	Result	

#### **American Heart Association**

https://www.heart.org/

Customer Service: 1-800-AHA-USA-1 | 1-800-242-8721



#### For More information

For more information on diseases, conditions, and procedures related to heart disease, visit the NHLBI website at *www.nhlbi.nih.gov* or contact the NHLBI Center for Health Information:

P.O. Box 30105 Bethesda, MD 20824-0105 Phone: 1-877-NHLBI4U (1-877-645-2448) TRS: 7-1-1 Email: *NHLBIinfo@nhlbi.nih.gov* 






# **QUESTIONS?**

#### Call IEHP Member Services **1-800-440-IEHP (4347) 1-800-718-IEHP (4347)** for TTY users 8am-5pm | Monday-Friday www.iehp.org

This guide is based on content from "On the Move to Better Heart Health for African Americans" from the National Heart, Lung, and Blood Institute (U.S. Department of Health & Human Services).

©2022 Inland Empire Health Plan. All Rights Reserved. A Public Entity HE-22-3300146